

IPOX® Nordic Index

IPOX Schuster, LLC

IPOX.COM • INFO@IPOX.COM OFFICE: +1 (312) 526-3634 SUPPORT: +1 (312) 339-4114

OBJECTIVE

The IPOX® Nordic Index provides exposure to 30 of the largest, best performing and most liquid New Listings In the Nordic region by applying the IPOX® Indexes Technology.

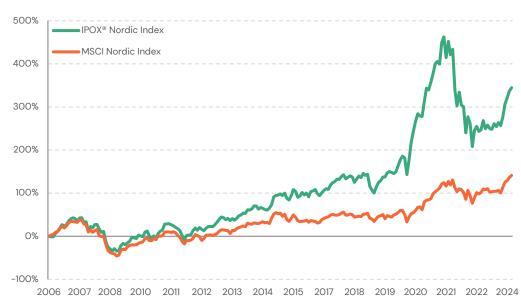
Index Ticker	IPND

METHODOLOGY

The index is an applied market-cap weighted index measuring the performance of the top Newly Public Nordic region listed companies primarily through IPO and Spin-off. The index is reconstituted and adjusted quarterly. The IPOX® Nordic Index has historically captured approximately 95% of total market cap. created through Nordic IPO and Spin-off activity.

CUMULATIVE INDEX PERFORMANCE - PRICE RETURN (€ EUR)

(JUL 2006 - MAR 2024)



ANNUAL PRICE RETURN (%)

YEAR	IPOX [®] NORDIC
2006	33.48
2007	12.44
2008	-50.56
2009	54.95
2010	24.76
2011	-19.67
2012	29.01
2013	16.02
2014	7.25
2015	23.88
2016	-1.59
2017	17.91
2018	-15.45
2019	38.52
2020	59.87
2021	20.34
2022	-35.68
2023	18.50

INDEX PERFORMANCE - TOTAL RETURN (%)

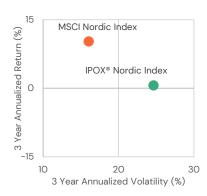
(AS OF 03/29/2024)

DETURN STATISTICS (%)		RETURNS		ANNUALIZED RETURNS			
RETURN STATISTICS (%)	1 Month	3 Month	2023	1 Year	3 Year	5 Year	10 Year
IPOX® NORDIC INDEX	2.07	10.55	10.55	32.87	0.59	16.92	13.44 [†]
MSCI NORDIC COUNT. INDEX	3.43	8.26	8.26	20.01	10.23	13.68	10.03

DIOM OTATIOTICS (W)	3	3-YEAR STATISTIC	ANNUALIZED RISK			
RISK STATISTICS (%)	Alpha	Beta	Correlation	3 Year	5 Year	10 Year
IPOX® NORDIC INDEX	-11.62	1.38	0.90	24.64	23.30	18.93 [†]
MSCI NORDIC COUNT. INDEX		1.00	1.00	16.04	16.28	14.07

Beta is a measure of price variability relative to the market. Correlation is a measure of the similarity of performance.

Risk is defined as standard deviation calculated based on total returns using monthly values. † Back-tested performance.



SUMMARY STATISTICS

OUMMART OTATIOTICS				
NUMBER OF CONSTITUENTS	30			
DIVIDEND YIELD (%)	3.67			
MKT CAP (EUR BILLIONS)				
TOTAL	780.62			
AVERAGE	26.02			
MEDIAN	1.58			
MAX	532.81			
MIN	0.38			
ETF/RIC COMPLIANT	YES			
INDEX LEVEL (AS OF 03/29/2024)	2911.57			
DEVELOPED/EMERGING MKT (%)	100.00/0.00			

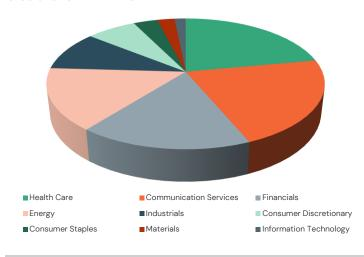
SELECT HOLDINGS

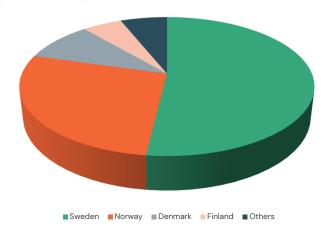
occes incented		
COMPANY	GICS SECTOR	
SPOTIFY TECHNOLOGY SA	Communication Services	
EQT AB	Financials	
NORDNET AB PUBL	Financials	
NOVO NORDISK A/S	Health Care	
SWEDISH ORPHAN BIOVITRUM AB	Health Care	
VAR ENERGI ASA	Energy	
DOF GROUP ASA	Energy	
TELENOR ASA	Communication Services	
MUNTERS GROUP AB	Industrials	
BONESUPPORT HOLDING AB	Health Care	

Source: IPOX® Nordic Index as of 03/29/2024. IPOX Schuster LLC. IPOX® Nordic Index (IPND Index) was launched on October 22, 2014, data prior to the launch date is back-tested data. Past performance is no indication or guarantee of future performance.

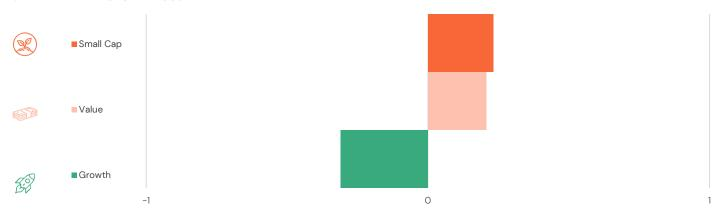
GICS SECTOR BREAKDOWN

COUNTRY BREAKDOWN






FUNDAMENTAL FACTOR EXPOSURE



IPOX uses the 12-month beta coefficients as the factor exposure whereby IPOX excess returns to the MSCI Nordic are regressed against a set of MSCI factor indices. This is different from the fundamental factor model, such as a BARRA or Axioma model may provide that are based on cross-sectional ranking and are generally in z-score form.



ABOUT IPOX

IPOX Schuster LLC is a leading independent research-driven financial technology firm specializing in financial products design related to global new listings, such as initial public offerings (IPOs), spin-offs and IPO M&As. To learn more, please visit www.ipox.com.

©2024 IPOX Schuster LLC. IPOX® is an international trademark of IPOX Schuster LLC. Index of Initial Public Offerings (IPOX) and IPOX Derivatives Patent No. US 7,698,197. Use of IPOX® and the IPOX® Indexes or any part thereof is subject to applicable license only. This material is disseminated in the United States of America by IPOX Schuster LLC. This material, or any portion thereof, may not be reprinted, sold, or redistributed without the written consent of IPOX Schuster LLC. Nothing contained herein constitutes investment, legal, tax or other advice nor is it be to solely rely on in making an investment or other decision. The information herein is not an invitation to make an investment in a fund nor does the information, recommendations or opinions expressed herein constitutes an offer for sale of any Financial Product linked to the Index. For further information, please email info@ipox.com, call our team at 1-312-339-4114 or send mail to IPOX Schuster LLC, 225 West Washington, Suite 1675, Chicago, IL 60606, U.S.A.

